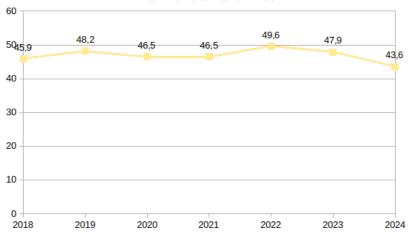


ъл		
IVI	etrics	
- • <b>-</b>		

2023 Impact Factor <sup>1</sup>	5
Impact Factor $(5-\text{Year})^1$	4.6
Immediacy Index <sup>1</sup>	1.7
$2023 \text{ Citescore}^2$	10

<sup>1</sup>: 2023 Journal Citation Report (Clarivate Analytics, 2024)

<sup>2</sup>: Scopus (Elsevier, 2024)



Turnaround times

Figure 1. Average time from a paper's submission to JHEP to the 1st editor's decision.

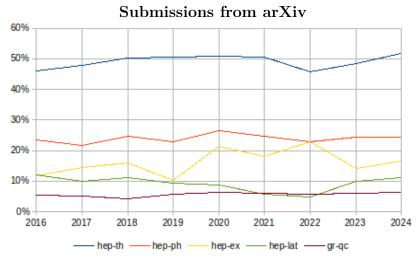


Figure 2. Percentage of arXiv papers submitted to JHEP on the total number of papers submitted to arXiv.

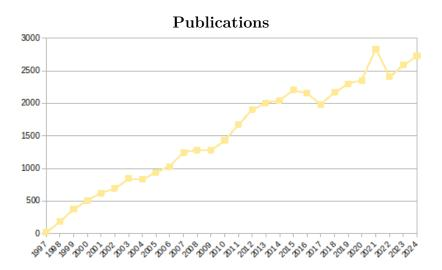


Figure 3. Number of JHEP publications.

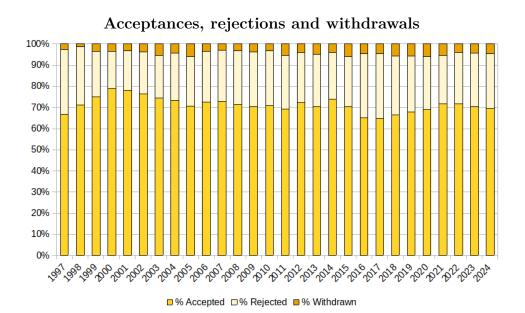


Figure 4. Percentage of Accepted/Rejected/Withdrawn papers in JHEP throughout the years.